

Performance-induced emotions experienced during high-stakes table tennis matches

C. Sève, L. Ria, G. Poizat, J. Saury, M. Durand

▶ To cite this version:

C. Sève, L. Ria, G. Poizat, J. Saury, M. Durand. Performance-induced emotions experienced during high-stakes table tennis matches. Psychology of Sport and Exercise, 2007, 8, pp.25-46. 10.1016/j.psychsport.2006.01.004. hal-00568196

HAL Id: hal-00568196 https://u-bourgogne.hal.science/hal-00568196

Submitted on 6 May 2011

HAL is a multi-disciplinary open access archive for the deposit and dissemination of scientific research documents, whether they are published or not. The documents may come from teaching and research institutions in France or abroad, or from public or private research centers. L'archive ouverte pluridisciplinaire **HAL**, est destinée au dépôt et à la diffusion de documents scientifiques de niveau recherche, publiés ou non, émanant des établissements d'enseignement et de recherche français ou étrangers, des laboratoires publics ou privés.

Performance-induced emotions experienced

during high-stakes table tennis matches

Carole Sève, Luc Ria, Germain Poizat, Jacques Saury, Marc Durand

Abstract

Objectives: To characterize the contents of emotions experienced by elite table tennis players during highstakesmatches and the situational elements that contribute to these experiences.

Design: A four-case study.

Method: Three top-level table tennis players from the French Men's Table Tennis Team volunteered toparticipate in the study. Four matches were studied.

Procedures involved: (a) videotaping high-stakes tabletennis matches, (b) conducting self-confrontation interviews with players after matches, (c) transcribing theplayers' actions and self-confrontation data, (d) decomposing their activity into elementary units, and (e)videntifying typical contents of emotion and typical emotional situations.

Results: The contents of players' emotions varied during matches. The pleasant or unpleasant tone ofemotional content was linked to the set result and the interpretations of the unfolding situation. However,other elements of the competitive interaction (score configurations, judgments about the strokes performed)had a strong emotional coloration. Certain similar events (e.g., bad sensations during stroke performance)were frequently coupled with similar emotional content (e.g., displeasure).

Conclusions: Until quite recently, the predominant focus in sport psychology has been on pre-performanceemotions, with far less attention paid to the subjective emotional experiences that occur during taskexecution. This exploratory study provides initial empirical support for the notion of bidirectionality inemotion—performance relationships.

Introduction

Emotions are a fundamental part of performance and the focus of considerable research insports (Hanin, 2000). In most cases, the study of the relationship between emotion and performance has been oriented toward an analysis of the influence of emotion, particularly precompetitionemotion, on performance. To our knowledge, few studies have described theemotions actually experienced during competition and the way they influence athletic activity(e.g., Jones, Mace, & Williams, 2000; Robazza, Bortoli, & Nougier, 2000; Ruiz & Hanin, 2004; Syrja", Hanin, & Tarvonen, 1995). Several authors (e.g., Cerin, Szabo, Hunt, & William, 2000; D'Urso, Petrosso, & Robazza, 2002; Hanin, 2000) have nevertheless insisted on the need forstudies on the emotions actually experienced during competitions since emotions are modified byactions and the events that one encounters while competing. Emotion-performance relationshipsare dynamic and bi-directional (Hanin, 2000, 2003). In other words, pre-event emotions can affect performance, whereas on-going performance affects the dynamics of mid-event and post-eventemotions. D'Urso et al. (2002) suggested that emotions should be studied in relation to othercomponents of performance.

Lazarus (2000) insisted on the need for empirical studies in the field of sports to characterize thesituations in which emotions occur. He defined emotion "as an organized psychophysiologicalreaction to ongoing relationships with the environment, most often, but not always, interpersonalor social" (p. 231) but noted that this definition is incomplete. It does not integrate the processes involved in arousing and sustaining an emotion, and he considered these processes to be part ofthe emotion. To explain further, without the continuation of causal thoughts about an ongoing relationship with the environment, emotion disappears or changes, and each discrete emotion tells a different story about a person's adaptational struggle (Lazarus, 1991). To understand emotion, it must be studied in its ecological situation and in close relationship with the judgments of theactors involved in the situation.

The methods used in the studies on emotions in sport are one reason why the emphasis hasessentially been limited to emotion as a distinct phenomenon; that is, without other componentsof performance or the characteristics of context being taken into account. In most cases, studiesuse scales that the

athletes are asked to fill out either before or after the competition (e.g., Positive and Negative Affect Schedule; Watson, Clark, & Tellengen, 1988; Positive Negative Affect list; Hanin & Syrja", 1995). To our knowledge, few studies have used interviews to describe emotion insport (e.g., Gould, Eklund, & Jackson, 1992; Hanton&Connaughton, 2002). Hanin (2003), however, identified diverse data collection techniques for gaining insight into the subjective emotional experiences related to athletic performance (interviews, individualized emotionprofiling, self-generated metaphors, narratives) and described the advantages and disadvantages of each. In his estimation, narratives and in-depth interviews be used describe can concreteperformance situations and to identify the thoughts and feelings accompanying these situations.

The framework of the course-of-action theory

The framework of the course-of-action theory (Theureau, 1992) includes a methodology thatmakes use of the interview techniques of stimulated recall. It thus offers a means to gain insightinto emotion that is being experienced even during the course of a competitive performance. Thisframework was developed in ergonomics for the analysis of work and ergonomic conceptions ofwork situations. It is thus not specific to the analysis of emotion per se but instead provides amethod for reconstructing the meaning an actor gives to his/her own activity. Within thisframework, actors' activity can thus be studied in real-work situations so that work performancecan be better understood and optimized (e.g., Theureau, 1992, 2000; Theureau&Filippi, 2000).

The course-of-action theory has much in common with the situated approach. Like the situatedapproach, it is organized around one key idea: affective and cognitive processes are inseparable from the situation in which they take place. These processes participate in the structural coupling of the actor with his or her environment (Varela, 1980) and emerge from the effort to adapt to acontext whose significant elements function as resources that the actor can use to act (Hutchins,1995; Lave, 1988; Norman, 1993). This interaction is asymmetric in that the actor interacts onlywith those elements of the situation that are relevant to his or her point of view. The course-of-action methodology is based on the notion that activity can be grasped andunderstood with the aid of a specific theoretical object: the course of action. The course of actionis

defined as "the activity of a given actor engaged in a given physical and social environment, where the activity is meaningful for that actor; that is, he can show it, tell it and comment upon itto an observer-listener at any instant during its unfolding" (Theureau&Jeffroy, 1994, p.19). Toreconstruct an actor's course of action during a specific activity period, the course-ofactionmethodology includes videotaped recordings collected in natural situations followed by selfconfrontationinterviews in which the actor, while viewing the video images, is urged to recall and explain what he or she was personally experiencing during the activity (Theureau, 1992; vonCranach &Harre', 1982). When asked to describe his or her activity, the actor spontaneouslybreaks down a continuous stream-of-actions into discrete units that have personal meaning. These discrete units are elementary units of meaning (EUM) whose organization of their succession constitutes the course of action. An EUM is a fraction of activity that can be shown, told, and commented on by the actor. These discrete units, or EUMs, may be physical actions, communicative exchanges, interpretations, or emotions (Theureau, 1992). In the framework ofcourse-of-action theory, elementary units of meaning result from relating three components: the object, the representamen, and the interpretant (Theureau, 1992). The object emerges from theactor's involvement in the situation (e.g., "Score the point", "Identify effective serves"): it opensup a field of possibilities for the actor. The representamen is the element of the situation the actoris considering. It is a perceptual (e.g., "The ball is coming long") and/or mnesic ("Since thebeginning of the set, in the same game configuration, I have consistently placed the ball in themiddle of the table") judgment, or the outcome of the actor's subjective interpretation of an eventin connection with his or her involvement in the situation. The interpretant contains theknowledge the actor uses to interpret the current situation and to act in accordance with past experiences (e.g., "My opponent has a good backhand", "Varying one's strokes hinders theopponent's adaptation process"). It is composed of elements of generality derived from pastcourses of action. The course of action corresponds to the level of activity that is meaningful for the actor. Whenthis level of activity is examined, pertinent descriptions and explanations are quite likely to result. In sports, this opens up a new perspective on performance because the experience of the athlete istaken into account, providing researchers with access to information in new dimensions: theinterpretations, perceptions, and emotions of athletes during performance. Numerous recentempirical studies in the field of expertise in sports have demonstrated the power of the course-ofactiontheory (d'Arripe-Longueville, Saury, Fournier, & Durand, 2001; Gernigon, d'Arripe-Longueville, Delignie` re, &Ninot, 2004; Hauw& Durand, 2004, 2005). These analyses have explored competitive experiences in situ by reconstructing the dynamics of the activity asexperienced by the athletes, and have thereby enriched our understanding of sports expertise. For example, in table tennis, the study of players' courses of action led to the construction of agrounded theory of elite table tennis players' activity during matches (Se've, Poizat, Saury, &Durand, 2006). This grounded theory was constructed from the constant interplay betweentheoretical constructions and questioning and the empirical results, and was based on the data ofprevious studies (Strauss & Corbin, 1990). From our first analyses, we constituted the "core" of atheory of table tennis players' activity during matches that was then challenged by, revised and completed in the light of other study results. This grounded theory of elite table tennis players'activity during matches incorporates the three modes of players' involvement identified in ourearlier studies: exploration, execution and deception (Poizat, Se've, &Rossard, in press; Se've, Saury, Ria, & Durand, 2003; Se've, Saury, Theureau, & Durand, 2002). These modes express thethree characteristic preoccupations of table tennis players: interpreting the interplay of one's ownstrengths and weaknesses with those of the opponent, scoring points, and influencing the opponent's judgments.

Purpose of the study

Emotion in sports has most often been studied in terms of how emotion influences performance, and few works have investigated the factors that influence emotion. Yet emotion in sports and bi-directionality of emotion—performance relationships, cannot be understood without insightinto how the various elements of competitive interaction contribute to the experience of emotion. The purpose of this exploratory study was thus to characterize the influence of three elements on the emotions experienced by table tennis players during high-stakes matches: (a) the unfolding performance, (b) cognitions and interpretations, and (c) the characteristics of match situations. Todo so, we adopted the framework of the course-of-action (Theureau, 1992)

insofar as it provides ameans for describing and finely analyzing a person's activity in accordance with the concretecircumstances and for grasping the meaning each actor gives to his or her own activity. Fourmatches were analyzed, two of which concerned the same player. After videotaping the playersduring high-stakes competition, we showed them the tapes and asked them to comment on theiractivity. We then reconstructed the individual courses of action in order to characterize thecontent of emotions experienced during the matches in relation to the elements of the situationtaken into account by the players, the in situ interpretations, and the match situations in which

emotions were experienced.

Method

Participants

Three top-level table tennis players from the French Men's Table Tennis Team volunteered toparticipate in the study. At the time, the players were European Team Champions and WorldTeam Vice-Champions, and they had participated the Olympic 25, 29, in Games. They were and30 years respectively. Although the players did not ask to remain anonymous, they were given the following pseudonyms to guarantee some degree of confidentiality: Luc, Jacques, and Marc.

Procedure

The players' activity was studied in four matches: two for Luc (Matches A and B), one forJacques (Match C), and one for Marc (Match D). These matches were chosen because thecompetitive stakes were high: they took place during two international qualifiers for the OlympicGames in Sydney. Match A was held in October 1997 during the table tennis World Cup, andMatches B, C, and D were held in January 1999 during the International Table Tennis FederationPro-Tour finals (Table 1).

Data Collection

Two types of data were gathered: (a) continuous video recordings of the players' actions duringthe matches and (b) self-confrontation data. The

matches were recorded on an 8-mm videocamera. The camera was positioned above and behind the table and was set for a wide-angle, fixed, overhead view that framed the table and the movement of both players, the scoreboard and the umpire. The self-confrontation data were obtained during self-confrontation interviews. The self-confrontation interview (von Cranach & Harre', 1982; Theureau, 1992) has points in common with the interview technique of stimulated recall, which was developed and tested by Trudel, Haughian and Gilbert (1996).

Table 1 Characteristics of matches

Match	Player's name	Player's world ranking	Opponent's world ranking	Duration of match (in min)	Result	Number of prior encounters between the two players	Number of wins for the participant
A	Luc	14	7	48	Won 3 sets to 2	5	2
В	Luc	17	9	37	Lost 3 sets to 1	0	_
C	Jacques	14	2	35	Lost 3 sets to 1	2	0
D	Marc	16	2	25	Lost 3 sets to 0	3	3

Note: The players' world rankings were the ones held at the time of the competition.

These interview techniques are based on video recordings of coaches during matches; as the coaches then view these videotapes, they are invited to comment. Trudel and his colleagues (1996) noted that viewing a videotape before commenting on one's ownactivity may influence the contents of verbalizations. They thus proposed to have the coaches' comment on match events before viewing the tape: the researcher stimulates recall with verbalcues about specific events. After the coaches have commented, they then view the tape and complete their descriptions. During the selfconfrontation interviews, we proceeded in similarfashion. The player viewed the videotape of the match with one of the present authors: theresearcher stopped the tape before a point was made and asked the player to comment on hisactions and the events leading up to the point. The player then viewed the point being scored and completed his descriptions. The interviewer's prompts were related to descriptions of the actions, emotions and events as experienced by the player before, during and after the point, and weredesigned to collect three types of information: (a) object information (O) (e.g., What are youtrying to do?), (b) representamen information (R) (e.g.,

What is drawing your attention?), and(c) information from the interpretant (I) (e.g., What made you decide to do that?).

The present interviews (duration, M ¼ 130 min; SD ¼ 27:47) were conducted as soon aspossible after the matches, depending on the players' availability (the time ranged from 24 to 48 hpost-match). None of the players participated in another competition during the interval betweenmatch and interview. To avoid potential biases, the coach had agreed not to analyze the matchwith the players until the interviews were over. The interviews were recorded in their entirety using an 8-mm video camera and a tape recorder. All the interviews were conducted by the same researcher, who had been an elite player at theinternational level in the past. She was employed by the French Table Tennis Federation as aNational Coach in charge of the departments of "Coach Training" and "Research". She knew theathletes and had accompanied them to international competitions. She had already conducted self-confrontation interviews of this type during previous studies and was experienced ininterviewing techniques. Several factors worked together to ensure that the interviews were conducted in an atmosphere of trust between players and researcher: they shared a commonculture; the researcher was not involved in their training nor in their selection for the team; theplayers, coach and researcher had formally agreed to collaborate for the study; they shared thegoal of improving performance in table tennis; and all players had expressed great interest in the study. By prior agreement from coaches and players, each interview concerned only the playerwhose match was to be viewed and the researcher. At the end of the interview, the player was freeto decide whether or not the interview recording could be made available to the coach andwhether or not it could be exploited used by the researcher. All players gave permission for all recordings to be made available.

Data processing

The videotapes were viewed in order to draw up an inventory of the two opponents' moves. Theplayers' observable behaviours were systematically coded and transcribed into categories related to the technical language of table tennis (e.g., Luc serves short and backspin to Peter's backhandside. Peter attacks forehand and scores the point). The verbal exchanges between player andresearcher during the interview were recorded and fully transcribed. The

data were processed infive steps: (a) generate logs of the matches, (b) label the elementary units of meaning and theirunderlying constituents, (c) analyze the courses of action, (d) identify typical emotional contents, and (e) identify typical emotional situations.

Generating match logs

This step consisted of generating a summary table or log containing the data collected for eachmatch (Table 2).Labelling the elementary units of meaning and their underlying constituentsEach match log was broken down into elementary units of meaning (EUMs). EUMscorresponded to game episodes that were based on what was meaningful for the players. Forexample, an EUM may have corresponded to an interpretation made before or after a point(e.g., "Decides to serve short to the opponent's forehand"; "Tells himself Peter is very good todayin cross-court backhand"), to the execution of a stroke or a series of strokes (e.g., "Serves short tothe opponent's forehand"; "Maintains the play in cross-court backhand"), or to an emotionexperienced during or after a point (e.g., "Disappointed to miss a smash", "Irritated to see the opponent catching up again").

Table 2 Excerpt from Match A Log, Set 4

Score	Players' actions	Self-confrontation data
[4th set] Luc	Luc serves long to Peter's backhand side. Peter attacks to Luc's backhand side. Luc blocks to Peter's backhand side and scores the point	So here I'm doing a long serve. He's attacking but I'm doing a stroke I like: a sideway backhand block on his backhand. I know the ball will come back to my backhand side. It's a game configuration that I know and like
0–0 1–0		Here I'm pleased, I made a beautiful stroke to start the set and I can feel that I'm really connecting with the ball
2-0	Luc serves short to Peter's backhand side. Peter returns a short ball. Luc attacks and scores the point	Here is a stroke I don't often do: smash when he returns a short ball. Attacking the ball like that gives me confidence. I don't often pull off strokes like that
3–0	Luc serves long to Peter's backhand side. Peter attacks to Luc's backhand side. Luc attacks to Peter's forehand side and scores the point	Here it's perfect. I'm serving like I should. He attacks slowly and I can counter-attack on his forehand side without risk. 3–0, and I feel confident. I'm ahead. and I'm telling myself to

The EUMs were labelled by simultaneously analyzing the match log and the videotapes whileasking questions about the player's actions (What is he doing?), his interpretations (What is hethinking?), and his emotions (What is he feeling?) as they appeared in the log. This analysis wascarried out step-by-step for each instant in each course of action, and allowed us to reconstruct achain

of EUMs for each match (Table 3). The name of the EUM was a phrase that specified theplayer's physical action, interpretation, and/or emotion, and was labelled on the basis of theverbalized content (Tables 2 and 3). A total of 501 EUMs were identified for Match A, 380 forMatch B, 356 for Match C, and 254 for Match D. Fifty-two of the EUMs from Match Aconcerned the experience of an emotion (emotion-EUMs), as well as 32 from Match B, 33 fromMatch C and 19 from Match D.

The underlying constituents of each unit of meaning were identified in the excerpt for that unitof meaning by mapping and making inferences about it in relation to the corpus as a whole, andby answering a series of more specific questions (Theureau, 1992): What is the player's concernabout this situation (what O)? What element of the situation is he considering, recalling, perceiving, or interpreting (what R)? What knowledge is he using (what I)? As an example, during the first point of Set 4 of Match A, Luc was the server. He served long and Peter (Luc's opponent) returned long to Luc's backhand side.

Table 3

Excerpt from the condensed narrative of Match A, Set 4

Score EUMs and their underlying constituents EUM 1. Serves long to Peter's backhand side O: Score the point R: I am the server. It is the first point of Set 4 I: An opponent returns often this serve to my backhand. I like this game configuration. It's important to score the first points of the set 1-0 EUM 2. Blocks sideway to Peter's backhand side O: Score the point R: The ball is coming to my backhand side I: I like this game configuration. It's important to score the first points of the set EUM 3. Pleased O: Assess the effectiveness of the action produced R: I have made a beautiful stroke to star the set, I have good sensations from the ball I: It's important to score the first points of the set 2-0EUM 4. Serves short to Peter's backhand side and follows with an attack O: Score the point R: The ball is coming short I: It's important to score the first points of the set O: Assess the effectiveness of the action produced R: I have made a difficult stroke I don't often pull off I: Making difficult strokes gives confidence. It's important to score the first points of the set

The analysis of the match log excerpt that corresponded to this moment revealed the first elementary unit of meaning (Serves long to Peter's backhand side) and its underlying constituents; that is to say, Luc's concern (Score the point), the significant element in the unfolding situation (I am the server. It is the first point of Set 4) and the knowledgeused (An opponent often returns this serve to my backhand side. I like this game configuration. It's important to score the first point of the set) (Tables 2 and 3).

Analyzing the courses of action

This step consisted of a thorough analysis of the four courses of action in order to identify themanner by which emotions contributed to the activity deployed by the players during the matches. For each course of action, we determined the emotion-EUMs and characterized the preoccupations, interpretations and significant elements that accompanied each of them. For example, the analysis of emotion-EUM 3 presented in Table 3 revealed that the experience of this emotion was linked with two principal elements (representamens) for Luc: "I have made abeautiful stroke to start the set" and "I have good sensations from the ball". The analysis of allemotion-EUMs combined revealed two essential phenomena that were noted in all matches:(a) the experience of emotion linked with the judgments being made about the unfolding situation, and (b) either the exaggeration or dissimulation of the emotion being experienced.

Identifying typical emotional contents

This step consisted of comparing the emotion-EUMs in order to identify similar emotionalcontents experienced by the players during their matches. The identification and labelling of theemotional contents were performed on the basis of the verbalized contents of the selfconfrontationinterviews. For example, EUMs 6 and 9 were both classed as the same emotionalcontent labelled "confidence". This analysis revealed nine typical contents of emotion for the fourmatches: confidence, satisfaction, pleasure, relief, displeasure, disappointment, worry, irritationand discouragement.

Identifying typical emotional situations

For each emotion-EUM, we used the players' descriptions to identify the elements of thesituation they were involved in when they experienced the emotion. On the basis of these elements, we characterized 18 typical situations during which they experienced an emotion in the fourmatches (e.g., "Players were ahead in the score and maintained their advantage", "Players hadbeen trailing in the score and were unable to catch up", "Players judged that the opponent wasmaking unaccustomed mistakes", "Players estimated that they themselves had made unaccustomedmistakes"). These 18 typical emotional situations were regrouped into six categories based on the type of element characterizing the situations. The categories were labelled to reflect the type of element. For example, the typical emotional situations of "Players were ahead in the score and maintained their advantage" and "Players had been trailing in the score and wereunable to catch up" were grouped into the same category labelled "Score configurations". Typicalemotional situations such as "Players judged that the opponent was making unaccustomedmistakes" and "Players estimated that they themselves had made unaccustomed mistakes" weregrouped into a category labelled "Judgments about the strokes". Assuring credibility

Several measures were taken to enhance the credibility of the data (Lincoln &Guba, 1985).

First, the interviews were conducted in an atmosphere of trust between players and researcher. Second, the transcripts were given back to the participants so that they could ensure theauthenticity of their commentary and make any necessary changes to the text. Minor editorial comments were made regarding confrontational responses. Third, the data were coded independently by two trained investigators who reached a consensus on the number and labels of the EUMs. These two researchers had already coded protocols of this type in earlier studies, had previous experience in table tennis, and were familiar with course-of-action theory. The reliability of the coding procedure was assessed using Bellack's agreement rate (Turcotte, 1973). The initial agreement rate was 85% for the EUMs and 80% for their underlying constituents. Anyinitial disagreements about EUMs or underlying constituents were resolved by discussion between the researchers until a consensus was reached. The typical emotional situations were then identified by these two


researchers. The initial agreement rate was 90% for category coding. Theresearchers discussed any disagreements until a consensus was reached. This method is justified bythe thoroughness of our mode of data analysis. Reconstructing a course of action is more thansimply coding data. It requires a plausible interpretation of a dynamic construction of activity. Plausibility was ensured by the simultaneous and parallel reconstructions of the two researchers, who were willing to discuss and debate their interpretations until a consensus was reached.

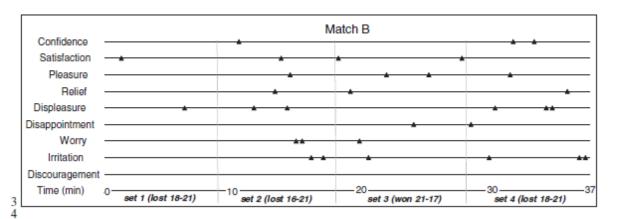
Results


The results are presented in three stages (a) the contents of emotion and the temporalarrangement of emotion-EUMs in the matches, (b) the experience and the expression of emotionsin relation with judgments about the unfolding situation, and (c) the typical emotional situations. Contents of emotion and temporal arrangement of emotion-EUMs in the matches

The players experienced different emotional contents during matches (Fig. 1 and Table 4).

Some were "pleasant" (confidence, satisfaction, pleasure, relief) and others "unpleasant" (displeasure, disappointment, worry, irritation, discouragement). The contents of emotionsdiffered depending on the matches. During Matches A, B and C, the players expressed eightcontents (confidence, satisfaction, pleasure, relief, displeasure, disappointment, worry, andirritation). As an illustration, during Set 5 of Match A, Luc experienced confidence, pleasure, relief, disappointment and irritation. During Match D, Marc expressed only unpleasant contents(displeasure, disappointment, worry, irritation, discouragement). He essentially experiencedworry and displeasure during Set 1, irritation during Set 2, and then discouragement during Set 3. The players experienced alternating pleasant and unpleasant emotions during certain sets, and analysis suggested that the pleasant or unpleasant tone of the emotional content was closelylinked to the set result (Table 5). During these four matches, 16 sets were played: five sets werewon (3 for Match A; 1 for Matches B and C) and 11 were lost (2 for Match A; 3 for Matches B, Cand D). For the won sets, the players experienced a greater number of pleasant emotions thanunpleasant emotions.







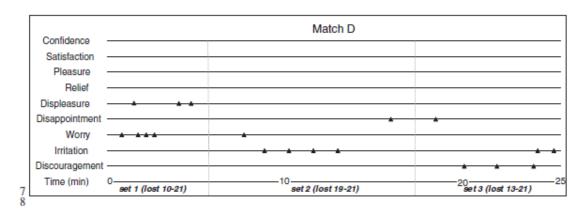


Fig. 1. Temporal arrangement of emotion-EUMs in matches.

Table 4
Number of emotion-EUMs with a pleasant tone and with an unpleasant tone during won and lost sets

	Number of pleasant emotions	Number of unpleasant em
Won sets		
Set 3 (Match A)	7	3
Set 4 (Match A)	12	4
Set 5 (Match A)	14	4
Set 3 (Match B)	5	3
Set 1 (Match C)	4	0
Lost sets		
Set 1 (Match A)	0	2
Set 2 (Match A)	2	4
Set 1 (Match B)	1	1
Set 2 (Match B)	4	6
Set 4 (Match B)	4	7
Set 2 (Match C)	0	6
Set 3 (Match C)	5	8
Set 4 (Match C)	1	9
Set 1 (Match D)	0	7
Set 2 (Match D)	0	6
Set 3 (Match D)	0	6

unpleasant emotions. For 10 of the 11 lost sets, the players experienced a greater number of unpleasant emotions than pleasant emotions. For Set 1 (lost) of Match B, the player experienced only one pleasant and one unpleasant emotion. Although the small number of sets studied did not permit statistical analysis, it appeared that the final score of the set had an impact on the proportion of pleasant and unpleasant emotions experienced by the players. For example, four of the 11 lost sets were lost with a wide gap in the scores: the players in these sets reached a maximal score of 13 points (Match C, Sets 2 and 4; Match D, Sets 1 and 3). These sets figure amongthose for which

the number of emotion-EUMs with a pleasant tone was the lowest (0 for Set 2 of Match C; 0 for Sets 1 and 3 of Match D; 1 for Set 4 of Match D).

The characteristics of earlier matches against the same opponent influenced the players'emotions during an unfolding match. For example, Marc was playing his opponent for the fourthtime and had won the three earlier matches. At the beginning of Set 1, he immediately sought togain the advantage by reproducing a serve that had perturbed his opponent during their lastmatch: "It's the first serve of the match. I'm serving short topspin to midtable. In fact, Ireproduce the serve that bothered him in Italy so that he doesn't become confident immediatelyand I can gain a psychological advantage over him". He reproduced this serve four timesconsecutively and each time his opponent easily returned the ball: "Here I'm already worried.He's not making any mistakes when he returns the serve. He's returning the ball really nicely eventhough he had been upset by these serves in Italy". The characteristics of earlier matches against other opponents in the current competition or inpast competitions also had an influence on emotion. During Match A, Luc lost two sets to zero

Number of occurrences of emotional contents during matches

Emotional contents	Match A	Match B	Match C	Match D	Total	Examples of self-confrontation data
Confidence	14	3	2	0	19	I'm in good shape. I'm confident (Match A, Set 5, 9-6) It gives me confidence (Match C, Set 3, 3-1)
Satisfaction	1	4	3	0	8	I'm satisfied (Match B, Set 1, 2-1) It's a satisfaction to do a stroke like that (Match C, Set 1, 19-15)
Pleasure	16	4	3	0	23	Here I'm pleased, I made a beautiful stroke (Match A, Set 5, 1-1) I've so good sensations. It's a pleasure (Match C, Set 3, 9-11)
Relief	4	3	2	0	9	I'm relieved that the ball was good (Match B, Set 3, 9-10) I'm relieved being ahead in score (Match C, Set 1, 18-15)
Displeasure	2	6	3	3	14	I don't feel the ball. It's really displeased (Match D, Set 1, 9-18) I feel displeasure. I cannot afford to miss shots like that (Match B, Set 2, 12-13)
Disappointment	3	2	8	2	15	Here Γm really disappointed (Match C, Set 3, 14-17) Γm disappointed to lose this rally (Match B, Set 3, 13-12)
Worry	4	3	3	5	15	Here I'm really worried (Match D, Set 1, 1-3) This worries me a little (Match C, Set 2, 2-5)
Irritation	8	6	9	6	29	Γm irritated here but Γm not showing it (Match B, Set 2, 14–18) Γm beginning to get a little irritated (Match D, Set 2, 7–13)
Discouragement	0	0	0	3	3	Γm a little discouraged here (Match D, Set 3, 5-10) Γm really discouraged (Match D, Set 3, 12-17)

and then two sets to one. He scored the first points in Set 4 and experienced a feeling ofconfidence. This feeling of confidence was heightened because of the characteristics of the lastmatches he had played. Here I feel confident. I feel I'm about to pull ahead in the game. And that makes three or fourmatches where I lose two sets to zero and yet I win. So I'm telling myself that there's no reasonwhy this won't work out.

Experience and expression of emotions in relation with judgments about the unfolding situationEmotions were experienced and expressed in relation to the meaningful elements in theunfolding situation and to the judgments being made by the table tennis players in situ. Depending on the moment in the match, the players took into account different elements of theinteraction. As an illustration, during Set 2 of Match B, with the score 12-11, Luc made a longfast serve to the opponent's backhand side. The opponent returned the serve and got the pointwith a trajectory that caused the ball to hit the net before bouncing on the table (which preventedLuc from returning it). During this situation, the meaningful element for Luc was the performanceof his own serve and not his opponent's return. He was pleased to have made a successful serveand, even though he thought his opponent had been lucky, this judgment was not coupled withan emotion. Here I'm trying a new serve, a long fast serve to his backhand side. He is a little lucky and he"stole" the ball. It's really too bad because that's how he caught up to me in the score—but, that's part of the game. I would have preferred winning the point but I'm pleased to have triedthe serve. Sometimes I have to serve long so that he doesn't get too used to returning my shortserves. [Match B, Set 2, 12-12] During Set 4, with the score 18–18, the opponent won the point by producing another trajectory that caused the ball to hit the net before bouncing on the table. This event was coupled

with irritation.Here I was attacking really well and then the worst thing happens: he "steals" the ball. He takesthe lead in the score by pure luck. Right there I have the impression that the match is starting toturn because I was leading 16–9, I'm now playing with my second racket, and he suddenly stealsthe ball to take the lead. That is too much, and I get really irritated. [Match B, Set 4, 18–19]These extracts show that emotions were experienced in relation with the interpretation of theunfolding events. This interpretation

itself depended on the player's mode of involvement with thesituation, the knowledge being mobilized, and the interpretations that had already beenconstructed. During Set 2, Luc had identified the serves (short serves with varying direction) thatbothered his opponent. Although he used these serves at the start of the set, Luc knew that he wasreproducing them too often and that his opponent was going to find a counter-attack. With thescore 12-11, he at last decided to perturb his opponent's game by making a serve he had not yetmade. The opponent won the point with a trajectory that Luc described as lucky. However, Luc was not affected by this event and he was pleased to have tried a long serve. He felt that this move was going to help preserve the effectiveness of his short serves. When the score was 18-18 in Set 4, Luc tried exclusively to score points. His opponent was winning, two sets to one, and would win the match if he won Set 4. When Luc had been leading 16-9 in Set 4, he thought he had a goodchance to win the set. Over the next few points, he varied his strokes and his opponent began tocatch up. When the score was 18-16, Luc broke his racket and had to use his spare. At 18–18, hisopponent pulled ahead with a shot that Luc again described as lucky. But this event incombination with others (the perception of having lost points foolishly, his opponent catching upin the score, the broken racket) modified his affective state and he now felt irritated.

Moreover, emotions were expressed in relation to the player's in situ interpretation of thesituation. The display of emotions did not always correspond to their actual experience (i.e., whatwas in fact felt by the players). Whether an emotion was displayed depended on its content, as wellas its moment of occurrence in the match. The players often masked unpleasant emotions. Theyjudged that showing these emotions would increase their opponent's confidence level. At a scoreof 7–13, during Set 2 of Match D, Marc felt irritated. He had lost several consecutive points andsaw that his opponent was successfully making some extremely difficult shots. He thus did notshow his irritation.

Here I'm beginning to get a little irritated. I really feel like I can't counter his game. This is really getting to me but I don't show it. If I do, he'll get even more confident and, for him, themore confident he gets, the easier it is to make really hard shots. [Match D, Set 2, 7–13]

During Set 3 of the same match, at a score of 12–18 (Marc was losing two sets to zero), Marc

attacked. The opponent counter-attacked and scored the point. Marc was irritated and made anill-tempered gesture. He did not hide his irritation because he judged that he had no more chanceof winning the match.

There, I am irritated. I was feeling really great about the point and then he made anotherincredible shot.

Question: And so there you show that you are irritatedy?

Yes, at any rate, with two sets to zero and the score at 12–18, there's no point dreaming. I haveno chance of winning the match. [Match D, Set 3, 12–18]

Sometimes the players publicly displayed an emotion of satisfaction or confidence to influencethe opponent and reduce his feeling of confidence. During Match B, Luc was bothered by thebackspin balls that his opponent was returning to his backhand side. He could not manage toattack them effectively. During Set 3, Luc was losing 3–7. He managed to catch up to hisopponent with a score of 10–10. The opponent hit another backspin ball to his backhand side. Luc attacked against this backspin ball and scored the point. Throwing his arms in the air, he gavea cry of encouragement. Here I finally make a good shot. This is the first time in the match where I'm able to attack likethat. I'm pleased; it's the first time I'm ahead in this set and so I'm showing my satisfaction—toput pressure on him, to show him that I'm still here and I haven't yet lost. [Match B, Set 3,11–10] Typical emotional situations Eighteen typical emotional situations were identified in conjunction with meaningful elementsfor the players. All the emotions expressed by the players were experienced in one of these 18situations. These were regrouped into six categories.

Score configurations

Analysis showed four typical situations pertaining to score configurations (38 occurrences). Theplayers (a) were ahead in the score and maintained their advantage (8 occurrences: 3 in Match A,1 in Match B, 4 in Match C), (b) had been trailing in the score and were catching up (8 occurrences: 4 in Matches A and B), (c) had been trailing in the score and were unable to catch up(11 occurrences: 3 in Match A, 1 in Match B, 7 in Match D), or (d) had been ahead

but theopponent had caught up to them (11 occurrences: 4 in Matches A and B, 3 in Match C). Confidence, relief or satisfaction was experienced during couplings between the players and one ofthe first two situations; worry, irritation or even discouragement—when they judged that the scorewas such that they would not be able to win the set or the match—was experienced during couplings with either of the last two situations. As an illustration, during Match D Marc lost twosets to zero, and during Set 3, when the score was 5–10, Marc judged that he would not be able towin the match and felt discouraged: "Overcoming two sets of 0 and 5–10—I didn't think I couldwin. I'm a little discouraged here".

The win or loss of a point based on numerous rallies

Analysis distinguished two typical situations (17 occurrences). The players (a) won the pointafter a high number of rallies (at least 4) (10 occurrences: 5 in Match A, 2 in Match B, 3 in MatchC) or (b) lost the point after a high number of rallies (7 occurrences: 2 in Matches B and C, 3 inMatch D). Pleasure, satisfaction, or confidence was experienced during couplings between playersand the first situation, and disappointment or irritation was experienced during couplings with thesecond. As an illustration, during Set 3 of Match C, with the score 14–17, Jacques lost a pointafter a long rally and felt disappointed: "Here I'm really disappointed. I had worked hard for thepoint, I was ready to counter-attack and I missed the defence. It's never easy to lose points after along rally—it always brings you down".

Judgments about the adversarial relationship

Analysis distinguished two typical situations (16 occurrences). The players judged that (a) theyhad the initiative in the game (they had identified the most effective strokes in the game or theones that would limit the opponent's range of responses) (9 occurrences: 7 in Match A, 2 in MatchB) or (b) they did not have the initiative (they could not effectively counter the opponent's strokesor they perceived that the strokes that earlier had been effective were no longer so) (7 occurrences:1 in Matches A and B, 5 in Match D). Confidence, relief or satisfaction was experienced duringcouplings between players and the first situation, and worry or irritation was experienced duringcouplings with the second. As an illustration, during Set 1 of Match D, Marc noted that

hisopponent was serving efficiently and this heightened his feeling of worry: "Here I'm reallyworried. He has already found a serve that bothers me. I have to quickly find a good way to returnthis serve or else I've got no chance of winning the match". It should be noted that Jacques did not express emotions in relation to judgments about the adversarial relationship.

Judgments about the opponent's level of self-confidence

Analysis distinguished two typical situations (5 occurrences). The players estimated that either(a) the opponent was agitated, discouraged or irritated (3 occurrences: 2 in Match A, 1 in MatchB) or (b) he was feeling quite self-confident (2 occurrences: 2 in Match B). Confidence wasexperienced during couplings with the first situation, and worry during couplings with the second. The players assumed that the effectiveness of the opponent's actions depended in part on hisfeeling of confidence: the greater the player's confidence, the more difficult shots he will make, andvice versa. The perceptions of the opponent's level of self-confidence also had an influence on theemotion experienced by the players. As an illustration, at the beginning of Set 5 of Match A, Lucsaw that his opponent was agitated and this gave him confidence: "Here I can feel that he'sagitated. From the minute I see that, I'm in good shape, I'm confident". It should be noted thatonly Luc expressed emotions in relation to judgments about the opponent's level of selfconfidence.

Judgments about the strokes performed

Analysis distinguished six typical situations (56 occurrences). The players (a) judged that theopponent was making unaccustomed mistakes (2 occurrences: 2 in Match A), (b) judged that theythemselves had succeeded at very difficult strokes (12 occurrences: 8 in Match A, 3 in Match B, 1in Match C), (c) experienced sensations that they qualified as "good" (e.g., they had "felt" theball, perceived themselves as moving very rapidly) (6 occurrences: 5 in Match A, 1 in Match C), (d) judged that the opponent had made very difficult strokes (7 occurrences: 1 in Matches A andD, 5 in Match C), (e) estimated that they themselves had made unaccustomed mistakes (20occurrences: 7 in Match A, 5 in Match B, 8 in Match C), or (f) experienced sensations that they qualified as "bad" (e.g., they could not really feel the ball, had the sensation of "heavy

legs") (9occurrences: 3 in Matches B, C and D). Pleasure, confidence or satisfaction was experiencedduring couplings with one of the first three situations, and displeasure, irritation ordisappointment during couplings with one of the last three. The beginning of Set 4 of Match Aillustrates this. Luc noted that he was having good sensations and felt pleasure: "Here I'm pleased,I made a beautiful stroke to start the set and I can feel that I'm really connecting with the ball".

Perception of luck

Analysis distinguished two typical situations (4 occurrences). The players (a) won a point andjudged that they had been lucky (they made a "stolen ball") (3 occurrences: 3 in Match B) or (b)they lost a point and judged that their opponent had been lucky (he made a "stolen ball") (1occurrence: 1 in Match B). Confidence, satisfaction or relief was experienced during couplingswith the first situation and irritation during couplings with the second. As an illustration, duringSet 3 of Match B, with the score 9–10, Luc felt he had been lucky in scoring the point and feltrelieved: "Here I'm a little lucky and I'm relieved that the ball was good". It should be noted thatonly Luc expressed emotions in relation to the perception of luck. This perception of luck waslinked in all four occurrences to "stolen balls"; that is, to balls that hit the net before bouncing onthe table. This changed the ball's trajectory and made it impossible to return the ball.

Discussion

The results are discussed in three stages: (a) the influence of performance on the tone of emotional experience, (b) the importance of match histories in the experience of emotions, and (c) the emotional situations in table tennis. The Influence of performance on the tone of emotional experienceAlthough our results must be generalized cautiously because of the small number of matchesstudied and the disproportion between the won and lost sets, they do indicate that on-goingperformance affects the dynamics of mid-event emotions. The predominant focus in sportpsychology has until quite recently been on pre-performance emotions, with far less attention paidto subjective emotional experiences related to task execution. This exploratory study providespreliminary empirical support for the notion of bi-directionality in

emotion-performancerelationships (Hanin, 2000, 2003). It shows that the emotions experienced during table tennismatches differ according to the set results: during losing sets players experience more unpleasantemotions and fewer pleasant emotions than during winning sets. It also seems that the final score of lost sets—or the number of points made by the players—influences the number of pleasantemotions experienced by the player during the set: during sets in which the players made fewpoints, they did not experience pleasant emotions or experienced very few. During winning sets orduring lost sets in which the players had made a high number of points, they alternated betweenpleasant and unpleasant emotions. The pleasant or unpleasant tone of the emotional content thusseemed linked to the effectiveness of their actions. Although a large of body of literature hasdemonstrated that both pleasant and unpleasant emotions can exert facilitative or debilitativeeffects performance (Hanin, 2000), our results suggest that during the on-going performance, effective and ineffective actions do not generate the same tone of emotional experience: effectiveactions were accompanied by pleasant emotions and ineffective actions were accompanied byunpleasant emotions.

The importance of match histories in the experience of emotions

Our results showed that the players experienced diverse emotional contents during the matches. Some contents recurred in several matches (e.g., worry, irritation), whereas others were onlyobserved in a single match (e.g., discouragement). The emotions were experienced in relationto judgments about the elements of the situation that had meaning for the players. These elements could be specific to a player (e.g., judgments about luck) or common to several players(e.g., score configurations). The finding that the players constructed match histories both by andduring their activity explains in part the diversity and evolution of the emotions experiencedduring a match. Table tennis players make sense of the unfolding events of a match by inserting them into much grander and ongoing histories (Se've et al., 2002, 2003). These histories thus depend on the characteristics of the specific match and on the individual characteristics of the player. Match histories are built from the strokes performed, the points won and lost, interpretations, knowledge gained about the opponent, and the evolution of concerns and worries. They delimit themeaningful elements in the unfolding situation and influence their subjective appropriation. Therefore, although a game episode may seem identical to an outside observer (e.g., a ball thathits the net before bouncing onto the table, a big gap in the scores), the players are not making thesame interpretations nor are they experiencing the same emotions. Each match is experienceddifferently. It has its own history that gives a specific emotional coloration to the various gameepisodes by inserting them into a network of interpretation. For example, in several game episodesduring Matches A and B, Luc noted that he had felt good sensations while making shots, but onlysome of these episodes in Match A were coupled with pleasure. Similarly, in Match B, he wasconfronted several times by his opponent's "lucky shots" but only one lucky shot was coupledwith irritation. Similar emotional contents can also be coupled with quite different meaningfulelements in the competitive interaction. During Match C, Jacques experienced irritation severaltimes. Depending on the moment in the match, this irritation was coupled with his opponent catching up in the score, the perception of bad sensations while making a shot, makingunaccustomed mistakes, and the opponent's success at making difficult shots. We were unable to accurately distinguish the respective influence of match characteristics andthe players' individual characteristics on the experience of emotions. For example, the fact thatMarc did not experience a pleasant emotion during Match D may have resulted from personalcharacteristics, but it may also have been due to the characteristics of the unfolding match (e.g., Marc was never ahead in the score during this match, he never discovered which shots wouldperturb his opponent, and he quickly began to feel dominated by his opponent). However, whenour results are viewed in light of the results of studies on inter-individual emotional differences(e.g., Hanin&Syrja", 1995; Ruiz &Hanin, 2004), the suspicion that the emotions experienceddepend greatly on the player is strengthened: Each player seemed to differ in his emotionalsensitivity to certain events of the match. For example, even though the three players estimated that they had made lucky shots during the four matches, only Luc (during Matches A and B) feltan emotion during and after some of these shots. Furthermore, the characteristics of the unfoldingmatch history and the players' individual characteristics both become part of a more globalhistory of other matches against the same opponent or other matches against different opponentsin the same competition or in earlier competitions. Match histories

also influence the expression of emotions. Players know that the opponentis assessing and judging their emotion and that these judgments will influence their perception of the adversarial relationship and their own feelings of selfconfidence (Se've, Saury, Leblanc, & Durand, 2005). They thus will look for opportunities to display or, conversely, mask their emotion, and the expression of an emotion will not always be concordant with itsexperience. Table tennis players face their opponents not only through action but also through the display of emotion. They try to determine the emotions of their opponent to improve their owncontrol of the competitive situation, while they hide or misrepresent their own emotion toinfluence the judgments that their opponent will make. They use emotional expression as a tool toinfluence events so that they conform to expectations. These attempts to influence match events bythe expression of emotions are not unique to table tennis. Trudel, Dionne and Bernard (1992)showed that hockey players employ strategies of verbal intimidation (notably during gamepauses) to break their opponent's concentration and push him to make illegal moves that will bepenalized. It thus may be that the expression of emotions is a component of competitive interaction in sports. The emotional situations in table tennis In addition to the uniqueness of each player and each match, our analysis revealed typicalemotional situations that recurred during several matches. These emotional situations were characterized by the status and the change in score, the duration of the rallies, and judgments about the strokes performed. These elements of table tennis competitive interaction have strongemotional coloration, whatever the player or match. For example, long rallies are relatively rareduring matches. From the players' point of view, they are important: winning a long rallyestablishes a psychological advantage over one's opponent. Unaccustomed mistakes and badsensations during strokes were frequently coupled with displeasure or irritation, whereas successat a difficult stroke and good sensations were coupled with pleasure. Over the course of their experiences, the players seemed to stabilize certain couplings of judgments about the situation and the emotional experience. It is likely that the pleasant or unpleasant character of these emotional experiences was linked to the effectiveness or ineffectiveness of the actions performed during orjust following these judgments (e.g., since good sensations were frequently associated witheffective shots, the players coupled good sensations with a

pleasurable emotional experience). Theplayers constructed typical expectations and experienced typical emotions in relation withjudgments about the situation. Although all emotion is relative to a specific state in a situationthat will never be identically reproduced, it is the source for the construction of elements ofknowledge for the actor (Ria, Se`ve, Saury, & Durand, 2003).

Conclusion

One of the most important objectives of the research on emotion in sports is to describe, explainand predict the emotional patterns (often pre-competitive) associated with poor and optimal performance (e.g., Hanin, 2000). The present study reveals how the unfolding performance, cognitions and match situations contribute to the experience of diverse emotions during thecourse of a competitive table tennis interaction. It does not, however, directly contribute to theabove-stated line of research in the sense that our results described neither the intensity of experienced emotions nor their impact on performance. Other limitations of this study arise from the small number of matches studied and the data processing: although our study allowed us tocharacterize the impact of performance on the emotions experienced during an unfolding match, it did not permit us to specify the influence of these emotions on the unfolding performance. Complementary studies are needed to characterize the bi-directionality of emotion-performancerelationships. This would entail assessing the impact of emotions on unfolding performance. Although our study showed evidence that certain elements of competitive tabletennis interaction contribute to the experience of typical emotional contents, the impact of theseemotional contents on the effectiveness of actions undertaken during matches needs to beinvestigated. It may be that the experience of a pleasant emotion results in lower effectiveness due to a drop in the player's concentration and, conversely, that the experience of an unpleasantemotion leads to greater effectiveness through heightened concentration (Cornelius, Silva, Conroy, & Petersen, 1997). The results of our study allowed us to identify certain match situationsthat were typically associated with certain emotional contents. An understanding of the impact of these typical emotional contents on unfolding performance could provide the basis for developingnew performance aids. This might entail helping players to

recognize the typical matchsituations in which detrimental or beneficial emotions are experienced, so that they can anticipate and control those emotions that are detrimental to performance and exploit those that are beneficial.

References

Cerin, E., Szabo, A., Hunt, N., & William, C. (2000). Temporal patterning of competitive emotions: A critical review. Journal of Sports Sciences, 18, 605–626.

Cornelius, A., Silva, J. M., Conroy, D. E., & Petersen, G. (1997). The Projected Performance Model: Relating cognitive and performance antecedents of psychological momentum. Perceptual and Motor Skills, 84, 475–485.

D'Arripe-Longueville, F., Saury, J., Fournier, J., & Durand, M. (2001). Coachathlete interaction during elite archerycompetitions: An application of methodological frameworks used in ergonomics research to sport psychology. Journal of Applied Sport Psychology, 13, 275–299.

D'Urso, V., Petrosso, A., &Robazza, C. (2002). Emotions, perceived qualities, and performance of rugby players. The Sport Psychologist, 16, 173–199.

Gernigon, C., d'Arripe-Longueville, F., Delignie` re, D., &Ninot, G. (2004). A dynamical systems perspective on goalinvolvement states in sport. Journal of Sport and Exercise Psychology, 26, 572–596.

Gould, D., Eklund, R. C., & Jackson, A. J. (1992). 1988 US Olympic wrestling excellence: II. Thoughts and affectoccurring during competition. The Sport Psychologist, 6, 383–402.

Hanin, Y.L. (Ed.). (2000). Emotions in sport. Champaign, IL: Human Kinetics.

Hanin, Y.L. (2003). Performance related emotional states in sport: A qualitative analysis. Forum QualitativeSozialforschung/Forum: Qualitative Social Research [On-line Journal], 4(1). Available at: http://www.qualitativeresearch.net/fqs-texte/1-03/1-03hanin-e.htm

Hanin, Y., &Syrja", P. (1995). Performance affect in junior ice hockey players: An application of the Individual Zonesof Optimal Functioning model. The Sport Psychologist, 9, 167–187.

Hanton, S., &Connaughton, D. (2002).Perceived control of anxiety and its relationship to self-confidence and performance. Research Quarterly for Exercise and Sport, 1, 87–97.

Hauw, D., & Durand, M. (2004). Elite athletes' differentiated action in trampolining: A qualitative and situatedanalysis of different levels of performance using retrospective interviews. Perceptual and Motor Skills, 98, 1139–1152.

Hauw, D., & Durand, M. (2005). How do athletes interact with the environment in competition? A situated analysis oftrampolinists' activity. European Review of Applied Psychology, 55, 207–215.

Hutchins, E. (1995). Cognition in the wild. Cambridge, MA: MIT Press.

Jones, M. V., Mace, R. D., & Williams, S. (2000). Relationship between emotional state and performance duringinternational field hockey matches. Perceptual and Motor Skills, 90, 691–701.

Lave, J. (1988). Cognition in practice. Mind, mathematics and culture in everyday life. Cambridge UK: Cambridge University Press.

Lazarus, R. S. (1991). Emotion and adaptation. New York: Oxford University Press.

Lazarus, R. S. (2000). How emotions influence performance in competitive sports. The Sport Psychologist, 14, 229–252.

Lincoln, Y. S., & Guba, E. G. (1985). Naturalistic inquiry. Beverly Hills, CA: Sage.

Norman, D. A. (1993). Things that make us smart. Defending human attributes in the age of the machine. New York: Addison-Wesley.

Poizat, G., Se've, C., &Rossard, C. (in press).Influencer les jugements au cours des interactions sportives compe' titives :un exemple en tennis de table [Influencingjudgmentsduringcompetitive interaction : an example in table tennis].European Review of Applied Psychology.

Ria, L., Se've, C., Saury, J., & Durand, M. (2003). Beginning teachers' situated emotions: A study of first classroomexperiences. Journal of Education for Teaching, 29, 219–233.

Robazza, C., Bortoli, L., & Nougier, N. (2000). Performance emotions in an elite archer: A case study. Journal of Sport Behavior, 23(2), 144–163.

Ruiz, M., &Hanin, Y. (2004). Metaphoric description and individualized emotion profiling of performance states intop karate athletes. Journal of Applied Sport Psychology, 16, 258–273.

Se've, C., Poizat, G., Saury, J., & Durand, M. (2006). A grounded theory of elite table tennis players' activity duringmatches. The Sport Psychologist, 20, 58–73.

Se've, C., Saury, J., Leblanc, S., & Durand, M. (2005). Course of action in table tennis: A qualitative analysis ofknowledge used by three elite players during matches. European Review of Applied Psychology, 55, 145–155.

Se've, C., Saury, J., Ria, L., & Durand, M. (2003). Structure of expert table tennis players' activity during competitive interaction. Research Quarterly for Exercise and Sport, 74, 71–83.

Se've, C., Saury, J., Theureau, J., & Durand, M. (2002). Activity organization and knowledge construction during competitive interaction in table tennis. Cognitive Systems Research, 3, 501–522.

Strauss, A., & Corbin, J. (1990). Basics of qualitative research: Grounded theory procedures and techniques. Beverly Hills, CA: Sage.

Syrja", P., Hanin, Y., &Tarvonen, S. (1995). Emotion and performance relationship in squash and badminton players. In R. Vanfraechem-Raway, & Y. VandenAuweele (Eds.), Proceedings of the ninth European congress on sportpychology (pp. 183–190). Brussels, Belgium: FEPSAC/Belgian Federation of Sport Psychology.

Theureau, J. (1992). Le cours d'action: Analyse se'miologique. Essai d'une anthropologie cognitive situe'e [The course ofaction: semiologicalanalysis. Essay on situated cognitive anthropology]. Berne: Peter Lang.

Theureau, J. (2000). Nuclear reactor control room simulators: Human factors research and development. Cognition, Technology & Work, 2, 97–105.

Theureau, J.,&Jeffroy, F. (1994). Ergonomie des situations informatise´es [Ergonomy in situations of computer use]. Toulouse: Octares.

Theureau, J., &Filippi, G. (2000). Analysing cooperative work in an urban traffic control room for the design of accordination support system. In P. Luff, J. Hindmarsh, & C. C. Heath (Eds.), Workplace studies (pp. 68–91). Cambridge: Cambridge University Press.

Trudel, P., Dionne, J.-P., & Bernard, D. (1992). Etude qualitative de la violence au hockey: Perceptions des entraîneurset des joueurs [A qualitative study of violence in hockey. Perceptions of coaches and players]. Canadian Journal of Sports Sciences, 17, 320–332.

Trudel, P., Haughian, L., & Gilbert, W. (1996). L'utilisation de la technique du rappel stimule pour mieux comprendrele processus d'intervention de l'entraîneur en sport [Use of the stimulatedrecall technique to betterunderstand theintervention process in sport coaching]. Revue des Sciences de l'Education, 22, 503–522.

Turcotte, C. (1973). La fiabilité des systèmes d'analyse d'enseignement [The reliability of teachingsystems]. InG. Dussault, M. Leclerc, J. Brunelle, & C. Turcotte (Eds.), L'analyse de l'enseignement [Teachinganalysis](pp. 189–230). Montreal: PUQ.

Varela, F. (1980). Principles of biological autonomy. New York: Elsevier North Holland.von Cranach, M., & Harre', R. (Eds.). (1982). The analysis of action. Recent theoretical and empirical advances. Cambridge, MA: Cambridge University Press.

Watson, D., Clark, L. A., &Tellengen, A. (1988). Development and validation of brief measures of positive andnegative affect: The PANAS scales. Journal of Personality and Social Psychology, 54, 1063–1070.